






## XVII Copa São Paulo Light 2024 -5a Etapa

F4 GRADUADOS

1a PROVA - F4 G

Kartodromo Ayrton Senna 1,200 km

31/05/2024 17:30



## Race (14 Laps) started at 17:40:00

Lap	Lap Tm	Diff	Time of Day		
•	•				
(25) MURILO FIORE					
1	51.147	+2.280	17:40:51.716		
2	49.817	+0.950	17:41:41.533		
3	49.277	+0.410	17:42:30.810		
4	49.133	+0.266	17:43:19.943		
5	49.363	+0.496	17:44:09.306		
6	48.999	+0.132	17:44:58.305		
7	48.952	+0.085	17:45:47.257		
8	48.867	. 0.000	17:46:36.124		
9	48.919	+0.052	17:47:25.043		
10	48.883	+0.016	17:48:13.926		
11	48.899	+0.032	17:49:02.825		
12	48.924	+0.057	17:49:51.749		
13	49.029	+0.162	17:50:40.778		
14	49.000	+0.133	17:51:29.778		
1-7	43.000	. 0.100	17.01.20.770		
(47) BRUNO S	OUZA				
1	51.777	+3.019	17:40:52.454		
2	50.387	+1.629	17:41:42.841		
3	49.475	+0.717	17:42:32.316		
4	49.110	+0.352	17:43:21.426		
5	49.043	+0.285	17:44:10.469		
6	49.087	+0.329	17:44:59.556		
7	49.346	+0.588	17:45:48.902		
8	48.829	+0.071	17:46:37.731		
9	48.912	+0.154	17:47:26.643		
10	48.910	+0.152	17:48:15.553		
11	48.758	0.102	17:49:04.311		
12	48.914	+0.156	17:49:53.225		
13	48.931	+0.173	17:50:42.156		
14	48.879	+0.121	17:51:31.035		
(8) THIAGO M	IRANDA				
1	51.454	+2.662	17:40:52.229		
2	49.791	+0.999	17:41:42.020		
3	49.629	+0.837	17:42:31.649		
4	49.228	+0.436	17:43:20.877		
5	49.243	+0.451	17:44:10.120		
6	49.025	+0.233	17:44:59.145		
7	49.288	+0.496	17:45:48.433		
8	49.163	+0.371	17:46:37.596		
9	49.198	+0.406	17:47:26.794		
10	48.976	+0.184	17:48:15.770		
11	48.792		17:49:04.562		
12	48.908	+0.116	17:49:53.470		
13	49.013	+0.221	17:50:42.483		
14	49.792	+1.000	17:51:32.275		
(147) GUI BIT			47.40.50.500		
1	51.676	+2.860	17:40:52.568		
2	49.677	+0.861	17:41:42.245 17:42:31.552		
3 4	49.307 49.185	+0.491			
		+0.369	17:43:20.737		
5 6	49.571 49.150	+0.755 +0.334	17:44:10.308 17:44:59.458		
7	49.150 49.668	+0.852	17:45:49.126		
8	49.000 48.957	+0.052	17:46:38.083		
	48.893		17:46:36.063		
9 10	48.893 48.919	+0.077 +0.103	17:47:26.976		
11	48.982	+0.103	17:49:04.877		
12	48.982 48.922	+0.106	17:49:53.799		
13	48.922 48.816	10.100	17:49:53.799		
13	49.764	±0 049	17:50:42.615		
14	43.104	+0.948	11.31.32.319		
(7) GIULIANO	FORCOLIN				

Lap	Lap Tm	Diff	Time of Day
1	52.839	+4.028	17:40:53.912
2	50.759	+1.948	17:41:44.671
3	49.512	+0.701	17:42:34.183
4	49.176	+0.365	17:43:23.359
5	49.007	+0.196	17:44:12.366
6	49.027	+0.216	17:45:01.393
7	49.204	+0.393	17:45:50.597
8	48.922	+0.111	17:46:39.519
9 10	48.902 48.870	+0.091	17:47:28.421 17:48:17.291
11	48.811	+0.059	17:49:06.102
12	48.814	+0.003	17:49:54.916
13	48.895	+0.084	17:50:43.811
14	48.847	+0.036	17:51:32.658
(17) SAMUEI		+4.020	17:40:52 682
1 2	53.039 50.839	+4.038 +1.838	17:40:53.682 17:41:44.521
3	49.827	+0.826	17:42:34.348
4	49.027	+0.210	17:43:23.559
5	49.102	+0.101	17:44:12.661
6	49.001		17:45:01.662
7	49.222	+0.221	17:45:50.884
8	49.384	+0.383	17:46:40.268
9	49.155	+0.154	17:47:29.423
10	49.052	+0.051	17:48:18.475
11	49.155	+0.154	17:49:07.630
12	49.120	+0.119	17:49:56.750
13	49.245	+0.244	17:50:45.995
14	49.415	+0.414	17:51:35.410
(12) DODDIO	O DANITAS		
(13) RODRIG	52.852	+3.634	17:40:54.584
2	51.060	+1.842	17:40:54:564
3	50.116	+0.898	17:42:35.760
4	49.335	+0.117	17:43:25.095
5	49.311	+0.093	17:44:14.406
6	49.628	+0.410	17:45:04.034
7	51.018	+1.800	17:45:55.052
8	49.401	+0.183	17:46:44.453
9	49.477	+0.259	17:47:33.930
10	49.632	+0.414	17:48:23.562
11	49.346	+0.128	17:49:12.908
12	49.366	+0.148	17:50:02.274
13	49.858	+0.640	17:50:52.132
14	49.218		17:51:41.350
(65) GABRIE	L FERNANDES		
1	53.001	+3.842	17:40:54.108
2	50.974	+1.815	17:41:45.082
3	49.661	+0.502	17:42:34.743
4	49.525	+0.366	17:43:24.268
5 6	49.198	+0.039	17:44:13.466 17:45:03.530
6 7	50.064 51.812	+0.905 +2.653	17:45:03.530
8	49.396	+0.237	17:46:44.738
9	49.469	+0.310	17:47:34.207
10	49.665	+0.506	17:48:23.872
11	49.159		17:49:13.031
12	49.381	+0.222	17:50:02.412
13	50.031	+0.872	17:50:52.443
14	49.186	+0.027	17:51:41.629
(101) ANDRE	CASTRO		
1	53.129	+4.147	17:40:54.975
2	50.805	+1.823	17:41:45.780

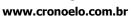
Lap	Lap Tm	Diff	Time of D
3 4	49.450	+0.468	17:42:35.23 17:43:24.59
5	49.367 49.218	+0.385 +0.236	17:44:13.81
6	49.990	+1.008	17:45:03.80
7	51.008	+2.026	17:45:54.81
8	49.386	+0.404	17:46:44.19
9 10	49.363 52.105	+0.381 +3.123	17:47:33.56 17:48:25.66
11	52.105	+1.185	17:49:15.83
12	48.982		17:50:04.81
13	49.062	+0.080	17:50:53.87
14	49.788	+0.806	17:51:43.66
<u>. , , , , , , , , , , , , , , , , , , ,</u>	ERME GARCIA		
1 2	53.398 50.769	+4.153 +1.524	17:40:56.27 17:41:47.04
3	50.051	+0.806	17:42:37.09
4	49.630	+0.385	17:43:26.72
5	49.495	+0.250	17:44:16.21
6	49.377	+0.132	17:45:05.59
7	50.254	+1.009	17:45:55.84
8 9	49.500 49.419	+0.255 +0.174	17:46:45.34 17:47:34.76
10	49.419 50.997	+1.752	17:47:34.76
11	49.399	+0.154	17:49:15.16
12	49.256	+0.011	17:50:04.41
13	49.245		17:50:53.66
14	50.414	+1.169	17:51:44.07
<u> </u>	O COLETTA	.0.400	17.10.50.71
1 2	52.832 51.082	+3.498 +1.748	17:40:53.74 17:41:44.82
3	49.783	+0.449	17:42:34.60
4	49.400	+0.066	17:43:24.00
5	49.366	+0.032	17:44:13.37
6	50.100	+0.766	17:45:03.47
7	50.976	+1.642	17:45:54.44
8 9	49.831 49.425	+0.497 +0.091	17:46:44.27 17:47:33.70
10	49.520	+0.186	17:48:23.22
11	49.334		17:49:12.55
12	49.593	+0.259	17:50:02.15
13	49.487	+0.153	17:50:51.63
14	49.420	+0.086	17:51:41.05
(77) HENRY	53.624	+4.636	17:40:55.60
2	51.270	+2.282	17:41:46.87
3	49.854	+0.866	17:42:36.73
4	49.454	+0.466	17:43:26.18
5	49.319	+0.331	17:44:15.50
6 7	49.403 50.789	+0.415	17:45:04.90 17:45:55.69
8	50.789 49.338	+1.801 +0.350	17:45:55.69
9	49.488	+0.500	17:47:34.52
10	50.862	+1.874	17:48:25.38
11	49.064	+0.076	17:49:14.44
12	48.988	10.040	17:50:03.43
13 14	49.298 49.098	+0.310 +0.110	17:50:52.73 17:51:41.83
		- 0.110	17.01.41.00
(9) DAVID M	52.909	+3.741	17:40:54.26
2	51.062	+1.894	17:41:45.32
3	49.758	+0.590	17:42:35.08
4	49.770	+0.602	17:43:24.85

Cronometragem

**Diretor de Prova** 

Comissários

Orbits












## XVII Copa São Paulo Light 2024 -5a Etapa

**F4 GRADUADOS** 1a PROVA - F4 G Kartodromo Ayrton Senna 1,200 km

31/05/2024 17:30

Lap



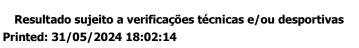
Diff

Lap Tm

## Race (14 Laps) started at 17:40:00

Race	(14 Laps)	started a	t 17:40:00				
Lap	Lap Tm	Diff	Time of Day	Lap	Lap Tm	Diff	Time of Day
5	49.168		17:44:14.024	7	50.179	+0.560	17:46:01.055
6	50.088	+0.920	17:45:04.112	8	49.822	+0.203	17:46:50.877
7	51.036	+1.868	17:45:55.148	9	49.882	+0.263	17:47:40.759
8	49.424	+0.256	17:46:44.572	10	49.970	+0.351	17:48:30.729
9	49.488	+0.320	17:47:34.060	11	50.201	+0.582	17:49:20.930
10	50.340	+1.172	17:48:24.400	12	49.836	+0.217	17:50:10.766
11	49.212	+0.044	17:49:13.612	13	49.619		17:51:00.385
12	49.238	+0.070	17:50:02.850	14	50.916	+1.297	17:51:51.301
13	50.274	+1.106	17:50:53.124	(40) 414 4 1 1	174		
14	49.256	+0.088	17:51:42.380	(19) ANA LU 1	53.653	+4.117	17:40:55.413
(05) MUDII	LO DINIZ			2	51.376	+1.840	17:41:46.789
(35) MURII	53.712	14.242	17.40.55 175	3	50.813	+1.277	17:42:37.602
1 2	53.712 51.194	+4.343 +1.825	17:40:55.175 17:41:46.369	4	49.909	+0.373	17:43:27.511
3	49.854	+0.485	17:42:36.223	5	49.567	+0.031	17:44:17.078
4	49.597	+0.228	17:43:25.820	6	49.687	+0.151	17:45:06.765
5	49.386	+0.017	17:44:15.206	7	49.635	+0.099	17:45:56.400
6	49.369		17:45:04.575	8	49.816	+0.280	17:46:46.216
7	50.951	+1.582	17:45:55.526	9	49.536		17:47:35.752
8	50.400	+1.031	17:46:45.926	10	50.396	+0.860	17:48:26.148
9	49.401	+0.032	17:47:35.327	11	57.992	+8.456	17:49:24.140
10	50.650	+1.281	17:48:25.977	12	50.438	+0.902	17:50:14.578
11	54.191	+4.822	17:49:20.168	13	50.100	+0.564	17:51:04.678
12	50.109	+0.740	17:50:10.277	(445) DIOAD	DO 140D 150		
13	49.517	+0.148	17:50:59.794	(115) RICAR 1	DO MORAES	+4.082	17:40:56.001
14	49.720	+0.351	17:51:49.514	2	53.668 51.318	+1.732	17:41:47.319
(40) \ (IOTC	ND ODTEOA			3	50.401	+0.815	17:42:37.720
1	54.621	+5.160	17:40:56.708	4	49.908	+0.322	17:43:27.628
2	50.835	+1.374	17:41:47.543	5	49.586		17:44:17.214
3	50.425	+0.964	17:42:37.968	6	50.026	+0.440	17:45:07.240
4	49.973	+0.512	17:43:27.941	7	49.671	+0.085	17:45:56.911
5	49.523	+0.062	17:44:17.464	8	49.672	+0.086	17:46:46.583
6	49.636	+0.175	17:45:07.100				
7	49.461		17:45:56.561				
8	49.785	+0.324	17:46:46.346				
9	50.249	+0.788	17:47:36.595				
10	49.748	+0.287	17:48:26.343				
11	50.645	+1.184	17:49:16.988				
12 13	49.584	+0.123 +0.309	17:50:06.572 17:50:56.342				
14	49.770 49.673	+0.212	17:51:46.015				
	40.070	· 0.2 12	17.01.40.010				
(33) JOÃO	GARCIA REIS						
1	56.586	+7.025	17:40:58.964				
2	50.783	+1.222	17:41:49.747				
3	50.308	+0.747	17:42:40.055				
4	50.561	+1.000	17:43:30.616				
5	49.982	+0.421	17:44:20.598				
6	50.112	+0.551	17:45:10.710				
7	50.030	+0.469	17:46:00.740				
8 9	49.839 50.019	+0.278 +0.458	17:46:50.579 17:47:40.598				
10	49.968	+0.407	17:48:30.566				
11	50.119	+0.558	17:49:20.685				
12	49.802	+0.241	17:50:10.487				
13	49.561		17:51:00.048				
14	58.074	+8.513	17:51:58.122				
(3) GABRII 1	56.160	+6.541	17:40:58.715				
2	50.798	+1.179	17:41:49.513				
3	50.467	+0.848	17:42:39.980				
4	50.801	+1.182	17:43:30.781				
5	50.097	+0.478	17:44:20.878				
6	49.998	+0.379	17:45:10.876				
			•				

Cronometragem **Diretor de Prova** Comissários Orbits



www.cronoelo.com.br





