





XVII Copa São Paulo Light 2024 -6a Etapa

Kartodromo Ayrton Senna 1,200 km **JUNIOR**

29/06/2024 10:10



2a PROVA - JUNIOR

Race (Race (21 Laps) started at 10:36:33										
Lap	Lap Tm	Diff	Time of Day	Lap	Lap Tm	Diff	Time of Day	Lap	Lap Tm	Diff	Time of D
				19	38.870	+0.082	10:49:03.305	16	38.807	+0.124	10:47:04.95
(75) MARCE	ELO TORTATO			20	38.919	+0.131	10:49:42.224	17	38.771	+0.088	10:47:43.72
1	42.063	+3.280	10:37:15.900	21	39.094	+0.306	10:50:21.318	18	38.860	+0.177	10:48:22.58
2	41.176	+2.393	10:37:57.076	(45) BALLLO	WILLEMANN			19	38.897	+0.214	10:49:01.48
3	39.417	+0.634	10:38:36.493	(45) PAULO 1	40.981	+2.150	10:37:14.360	20 21	38.935 39.281	+0.252 +0.598	10:49:40.42 10:50:19.70
4 5	39.286 39.500	+0.503 +0.717	10:39:15.779 10:39:55.279	2	39.992	+1.161	10:37:54.352	21	39.201	+0.596	10.50.19.70
6	39.064	+0.281	10:40:34.343	3	40.315	+1.484	10:38:34.667	(97) RAFAE	L BUSATO		
7	39.077	+0.294	10:41:13.420	4	39.939	+1.108	10:39:14.606	1	42.069	+3.109	10:37:16.10
8	38.798	+0.015	10:41:52.218	5	40.846	+2.015	10:39:55.452	2	42.977	+4.017	10:37:59.07
9	38.833	+0.050	10:42:31.051	6	39.594	+0.763	10:40:35.046	3	39.982	+1.022	10:38:39.05
10	39.257	+0.474	10:43:10.308	7	39.555	+0.724	10:41:14.601	4	39.606	+0.646	10:39:18.66
11	39.538	+0.755	10:43:49.846	8	39.136	+0.305	10:41:53.737	5	39.693	+0.733	10:39:58.35
12	39.160	+0.377	10:44:29.006	9 10	39.319 39.383	+0.488 +0.552	10:42:33.056 10:43:12.439	6	39.602	+0.642	10:40:37.96
13	39.013	+0.230	10:45:08.019	11	40.086	+1.255	10:43:52.525	7 8	39.292 39.046	+0.332 +0.086	10:41:17.25 10:41:56.29
14 15	39.046 38.828	+0.263 +0.045	10:45:47.065 10:46:25.893	12	39.045	+0.214	10:44:31.570	9	39.055	+0.095	10:42:35.35
16	38.821	+0.038	10:47:04.714	13	38.943	+0.112	10:45:10.513	10	39.493	+0.533	10:43:14.84
17	38.874	+0.091	10:47:43.588	14	38.928	+0.097	10:45:49.441	11	39.585	+0.625	10:43:54.43
18	38.810	+0.027	10:48:22.398	15	38.913	+0.082	10:46:28.354	12	39.561	+0.601	10:44:33.99
19	39.520	+0.737	10:49:01.918	16	38.877	+0.046	10:47:07.231	13	39.088	+0.128	10:45:13.08
20	38.783		10:49:40.701	17	38.947	+0.116	10:47:46.178	14	39.065	+0.105	10:45:52.14
21	38.925	+0.142	10:50:19.626	18	38.893	+0.062	10:48:25.071 10:49:03.902	15	38.989	+0.029	10:46:31.13
(00) DEDAIA	DDO OFNE			19 20	38.831 38.891	+0.060	10:49:42.793	16 17	39.011 39.039	+0.051 +0.079	10:47:10.14 10:47:49.18
(88) BERNA	ARDO GENTIL 43.321	+4.676	10:37:18.518	21	38.860	+0.029	10:49:42:793	18	38.960	+0.079	10:48:28.14
2	43.321	+3.467	10:37:18:518					19	39.101	+0.141	10:49:07.24
3	39.978	+1.333	10:38:40.608	(106) SAMU	EL SANTIAGO			20	39.020	+0.060	10:49:46.26
4	38.976	+0.331	10:39:19.584	1	41.116	+2.314	10:37:14.671	21	40.059	+1.099	10:50:26.32
5	38.884	+0.239	10:39:58.468	2	39.825	+1.023	10:37:54.496				
6	39.025	+0.380	10:40:37.493	3	39.962	+1.160	10:38:34.458	(105) LUIZ			
7	38.846	+0.201	10:41:16.339	4 5	39.749	+0.947	10:39:14.207	1	42.295	+3.406	10:37:16.24
8	38.722	+0.077	10:41:55.061	6	39.489 39.358	+0.687 +0.556	10:39:53.696 10:40:33.054	2	43.207	+4.318	10:37:59.45
9	38.823	+0.178	10:42:33.884	7	39.457	+0.655	10:40:33:034	3 4	39.754 39.542	+0.865 +0.653	10:38:39.20 10:39:18.74
10 11	38.901 39.336	+0.256 +0.691	10:43:12.785 10:43:52.121	8	39.234	+0.432	10:41:51.745	5	39.991	+1.102	10:39:58.74
12	39.044	+0.399	10:44:31.165	9	39.075	+0.273	10:42:30.820	6	40.151	+1.262	10:40:38.89
13	38.730	+0.085	10:45:09.895	10	39.417	+0.615	10:43:10.237	7	39.569	+0.680	10:41:18.46
14	38.740	+0.095	10:45:48.635	11	42.544	+3.742	10:43:52.781	8	39.067	+0.178	10:41:57.52
15	38.690	+0.045	10:46:27.325	12	39.377	+0.575	10:44:32.158	9	39.010	+0.121	10:42:36.53
16	38.684	+0.039	10:47:06.009	13	39.044	+0.242	10:45:11.202	10	40.062	+1.173	10:43:16.59
17	38.645		10:47:44.654	14	38.981	+0.179	10:45:50.183	11	39.091	+0.202	10:43:55.69
18	38.723	+0.078	10:48:23.377	15 16	38.852 38.823	+0.050 +0.021	10:46:29.035 10:47:07.858	12	39.885	+0.996	10:44:35.57
19 20	38.757	+0.112 +0.061	10:49:02.134 10:49:40.840	17	38.802	10.021	10:47:46.660	13 14	38.990 38.925	+0.101 +0.036	10:45:14.56 10:45:53.49
21	38.706 38.917	+0.272	10:49:40:840	18	38.825	+0.023	10:48:25.485	15	39.286	+0.397	10:46:32.77
2.1	30.317	10.272	10.50.15.757	19	38.853	+0.051	10:49:04.338	16	38.963	+0.074	10:47:11.73
(27) YURI M	1ORELLI			20	38.905	+0.103	10:49:43.243	17	38.889		10:47:50.62
1	41.952	+3.164	10:37:15.712	21	38.857	+0.055	10:50:22.100	18	39.113	+0.224	10:48:29.74
2	40.166	+1.378	10:37:55.878					19	38.909	+0.020	10:49:08.65
3	39.316	+0.528	10:38:35.194	<u>, , , </u>	US FORTUNATO		10.07.17.001	20	38.900	+0.011	10:49:47.55
4	39.292	+0.504	10:39:14.486	1 2	42.828 40.934	+4.145 +2.251	10:37:17.681 10:37:58.615	21	38.947	+0.058	10:50:26.49
5	39.668	+0.880	10:39:54.154	3	39.307	+0.624	10:37:38:013	(165) MAX	II INIIOP		
6 7	40.042 39.844	+1.254 +1.056	10:40:34.196 10:41:14.040	4	39.140	+0.457	10:39:17.062	1	43.256	+4.303	10:37:18.28
8	39.495	+0.707	10:41:14:040	5	39.013	+0.330	10:39:56.075	2	42.169	+3.216	10:38:00.45
9	39.663	+0.875	10:42:33.198	6	39.061	+0.378	10:40:35.136	3	40.393	+1.440	10:38:40.84
10	39.319	+0.531	10:43:12.517	7	39.089	+0.406	10:41:14.225	4	39.579	+0.626	10:39:20.42
11	39.355	+0.567	10:43:51.872	8	39.053	+0.370	10:41:53.278	5	39.311	+0.358	10:39:59.73
12	39.200	+0.412	10:44:31.072	9	38.836	+0.153	10:42:32.114	6	39.242	+0.289	10:40:38.97
13	39.029	+0.241	10:45:10.101	10	38.683	+0.500	10:43:10.797	7	39.286	+0.333	10:41:18.26
14	38.915	+0.127	10:45:49.016	11 12	39.185 38.837	+0.502 +0.154	10:43:49.982 10:44:28.819	8	39.018 38.974	+0.065	10:41:57.28
15 16	38.801	+0.013	10:46:27.817	13	39.476	+0.154	10:44:28.819	9 10	38.974 39.185	+0.021 +0.232	10:42:36.25 10:43:15.44
16 17	38.926 38.788	+0.138	10:47:06.743 10:47:45.531	14	38.993	+0.310	10:45:47.288	11	39.205	+0.252	10:43:54.64
18	38.904	+0.116	10:47:45:531	15	38.863	+0.180	10:46:26.151	12	40.312	+1.359	10:44:34.95
-		-					·				

Cronometragem

Cronoelo

Diretor de Prova

Comissários

Orbits









XVII Copa São Paulo Light 2024 -6a Etapa

JUNIOR Kartodromo Ayrton Senna 1,200 km 29/06/2024 10:10 2a PROVA - JUNIOR Race (21 Laps) started at 10:36:33 Lap Tm Diff Diff Lap Time of Day Lap Tm Time of D Lap Lap Tm Diff Time of Day Lap +0.474 10 39.514 10:43:19.295 38.961 +0.331 10:41:40.16 13 39.081 +0.128 10:45:14.038 11 39.109 +0.069 10:43:58.404 38.829 +0 199 14 39.040 +0.087 10:45:53 078 8 10.42.18 99 +0.360 10:44:37.804 39.400 10:46:33.284 12 9 38.914 +0.284 10:42:57.90 15 40.206 +1.253 +0.367 16 39.087 +0.134 10:47:12.371 13 39.407 10:45:17.211 10 38.788 +0.158 10:43:36.69 +0.304 14 39.344 10:45:56 555 +0.187 10:47:51.805 11 38.817 10:44:15.51 17 39.434 +0.481 15 39.138 +0.098 10:46:35.693 12 38.838 +0.208 18 39.119 +0.166 10:48:30.924 +0.081 10:47:14.814 16 39.121 13 38.843 +0.213 10:45:33.19 10:49:09.877 19 38.953 17 39.335 +0.295 10:47:54.149 14 +0.120 10:46:11.94 38.750 20 39.094 +0.141 10:49:48.971 39.294 +0.254 10:48:33.443 18 15 38.630 10:46:50.57 21 39.031 +0.078 10:50:28.002 19 39.182 +0.142 10:49:12.625 +0.104 16 38.734 10:47:29.30 39.040 20 10:49:51.665 17 38.706 +0.076 10:48:08.01 (77) CAIO ZORZETTO +1.256 +4.407 40.296 10:50:31.961 18 +0.263 10:48:46.90 43.399 10:37:17.775 38.893 +3.149 19 38.829 +0.199 10:49:25.73 42.141 10:37:59.916 (25) ELI STEINBRUCH 20 38.893 +0.263 10:50:04.62 +2.661 41.653 10:38:41.569 3 42.835 +3.868 10:37:17.167 21 39.927 +0.935 10:39:21.496 39.100 +0.470 10:50:43.72 42.917 +3.950 10:38:00.084 5 40.299 +1 307 10:40:01 795 3 40.379 +1.412 10:38:40.463 (159) PEDRO CANTU 39.397 +0 405 10:40:41.192 6 39.827 +0.860 10:39:20.290 39.180 +0.188 10:41:20.372 58.923 +19.693 10:37:33.6 5 39.967 +1.000 10:40:00.257 2 40.384 +1.154 10:38:13.99 39.227 +0.235 10:41:59.599 6 39.711 +0.74410:40:39 968 +0.961 10:38:54.18 39.402 +0.410 10:42:39.001 3 40.191 39.415 +0.448 10:41:19.383 39.357 +0.365 10:43:18.358 40.497 +1.267 10:39:34.68 10 8 39.279 +0.312 10:41:58.662 39.949 +0.719 10:40:14.63 +0.124 11 39.116 10:43:57.474 +0.231 9 39.198 10:42:37.860 +0.591 6 10:40:54.45 39.821 12 39.078 +0.086 10:44:36.552 10 39.341 +0.374 10:43:17.201 13 39.049 +0.057 10:45:15.601 39.516 +0.286 10:41:33.96 11 39.119 +0.152 10:43:56.320 14 39.145 +0.153 10:45:54.746 8 39.819 +0.589 10:42:13.78 39.400 12 +0.433 10:44:35.720 9 39.567 +0.33710:42:53 35 39.088 +0.096 10:46:33.834 39.117 +0.150 16 38.992 10:47:12.826 13 10:45:14.837 10 39.695 +0 465 10:43:33 05 14 38.967 10:45:53.804 11 +0.346 +0.760 10:47:52.578 10:44:12.62 17 39.752 15 39.401 +0.434 10:46:33.205 12 +0.291 39.287 +0.295 18 10:48:31.865 39.061 +0.094 10:47:12.266 +0.204 16 13 39.269 +0.039 10:45:31.41 19 39.196 10:49:11.061 17 39.109 +0.142 10:47:51.375 14 39.279 +0.049 10:46:10.69 20 39.090 +0.098 10:49:50 151 39.324 +0.357 10:48:30.699 18 15 +0.102 10:46:50.02 21 39.440 +0.448 10:50:29.591 39.332 +0.406 19 39.373 10:49:10.072 16 39.657 +0.427 10:47:29.68 39.344 +0.377 (46) VALENTINO RICCIARDI 20 10:49:49.416 17 39.327 +0.097 10:48:09.0 10:37:17.140 21 39.092 +0.125 10:50:28.508 18 39.385 +0.155 10:48:48.39 19 +0.145 +4.078 10:37:59.977 42.837 (277) CHRISTIAN MOSIMANN 39.230 39.832 +1.073 10:38:39.809 3 +2.635 10:37:15.519 41.674 21 39.342 +0.112 10:50:46.34 39 434 +0.675 10:39:19 243 39.910 10:37:55.429 39.525 +0.766 10:39:58.768 3 +0.604 10:38:35.072 (112) JOÃO SHIMODA 39.643 39.967 +1.208 10:40:38.735 39.642 +0.603 4 10:39:14.714 +2 455 39.147 +0.388 10:41:17.882 41.717 10:37:15 39 5 39.620 +0.581 10:39:54.334 2 1:07.016 +27.754 10:38:22 40 38.932 +0.173 10:41:56.814 6 39.305 +0.266 10:40:33.639 3 38.817 +0.058 10:42:35.631 41.439 +2.177 10:39:03.84 7 39.258 +0.219 10:41:12.897 40.236 +0.974 10 39.012 +0.253 10:43:14.643 8 39.400 +0.361 10:41:52.297 5 39.849 +0.587 10:40:23.93 11 39.869 +1.110 10:43:54.512 39.039 9 10:42:31.336 6 +0.520 10:41:03.71 39.782 12 40.770 +2 011 10:44:35.282 +0.018 10 39.057 10:43:10.393 13 38.928 +0.169 10:45:14.210 39.610 +0.348 10:41:43.32 +4.938 10:43:54.370 11 43.977 8 +0.319 10:45:53.288 39.425 +0.163 10:42:22.74 14 39.078 +1.007 12 40.046 10:44:34.416 9 39.885 +0.623 10:43:02.63 15 39.253 +0.494 10:46:32.541 13 39.349 +0.310 10:45:13.765 10 39.553 +0.291 10:43:42.18 16 38.900 +0.141 10:47:11.441 14 39.060 +0.021 10:45:52 825 11 +0.327 10:44:21.77 10:47:50.220 39.589 17 38.779 +0.020 15 39.269 +0.230 10:46:32.094 12 +0.218 +0.134 18 38.893 10:48:29.113 +0.960 10:47:12.093 16 39.999 10:45:40.52 13 39.269 +0.007 19 38.841 +0.082 10:49:07 954 17 40.118 +1.079 10:47:52.211 10:46:19.78 14 39.262 20 38.759 10:49:46.713 18 39.417 +0.378 10:48:31.628 +0.157 15 21 +0.430 10:50:25.902 39.419 10:46:59.20 39.189 19 +0.163 10:49:10.830 39.202 16 39.311 +0.049 10:47:38 51 20 39.154 +0.115 10:49:49.984 17 39.420 +0.158 10:48:17.93 (36) PEDRO SENE +0.468 10:50:29.491 21 39.507 +0.259 10:48:57.45 +3.302 10:37:16.944 39.521

Orbits Cronometragem **Diretor de Prova** Comissários

+3.351

+28.306

+1.987

+1.005

+0.670

+0.509

10:37:15.577

10:39:03.130

10:39:42.765

10:40:22.065

10:41:01.204

(51) THEO SALOMÃO

3

4

5

6

41.981

40.617

39.635

39.300

39.139

1:06.936

Cronoelo

2

3

44.065

40.408

39.751

40.463

39.327

39.231

40.354

+5.025

+1.368

+0.711

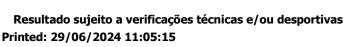
+1.423

+0.287

+0.191

+0.198

+1.314



10:38:01.009

10:38:41.417

10:39:21.168

10:40:01.631

10:40:40.958

10:41:20.189

10:41:59.427

10:42:39.781



(125) MIGUEL SILVA

2

3

43.094

42.438

40.899

39.565

39.373

39.119

+4.169

+3.513

+1 974

+0.640

+0.448

+0.194

10:37:18.36

10:38:00.80

10:38:41.70

10:39:21.26

10:40:00.63

10:40:39.75







XVII Copa São Paulo Light 2024 -6a Etapa

JUNIOR Kartodromo Ayrton Senna 1,200 km

Lap


Lap Tm

29/06/2024 10:10

Lap

Lap Tm

Time of Day



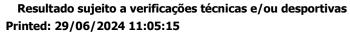
Diff

Race (21 Laps) started at 10:36:33

2a PROVA - JUNIOR

Lap	Lap Tm	Diff	Time of Day				
7	39.004	+0.079	10:41:18.762				
8	38.925		10:41:57.687				
9	39.063	+0.138	10:42:36.750				
10	39.069	+0.144	10:43:15.819				
11	39.160	+0.235	10:43:54.979				
12	39.571	+0.646	10:44:34.550				
13	39.045	+0.120	10:45:13.595				
14	39.024	+0.099	10:45:52.619				
15	1:35.556	+56.631	10:47:28.175				
(81) LEONARDO RAMIRES							
1	41.836	+2.794	10:37:15.591				
2	40.370	+1.328	10:37:55.961				
3	39.501	+0.459	10:38:35.462				
4	39.541	+0.499	10:39:15.003				
5	40.170	+1.128	10:39:55.173				
6	39.537	+0.495	10:40:34.710				
7	39.220	+0.178	10:41:13.930				
8	39.042		10:41:52.972				
9	39.312	+0.270	10:42:32.284				
(6) GUI MOLEIRO							
1	42.174	+2.544	10:37:16.373				
2	42.600	+2.970	10:37:58.973				
3	39.630		10:38:38.603				

Cronometragem	Diretor de Prova	Comissários	Orbits



Cronoelo

