

2a PROVA - OKN






## XVIII Copa São Paulo Light 2025 4a Etapa

OKN Kartodromo Ayrton Senna 1,200 km

17/05/2025 16:00



Race (	18 Laps)	started at	16:45:32							100	
Lap	Lap Tm	Diff	Time of Day	Lap	Lap Tm	Diff	Time of Day	Lap	Lap Tm	Diff	Time of D
				5	50.583	+1.153	16:49:51.492	11	50.685	+1.005	16:54:58.01
(4) OLIN GA	ALLI			6	51.046	+1.616	16:50:42.538	12	49.952	+0.272	16:55:47.96
1	46.405	-2.772	16:46:22.657	7	50.180	+0.750	16:51:32.718	13	49.767	+0.087	16:56:37.73
2	53.086	+3.909	16:47:15.743	8	50.266	+0.836	16:52:22.984	14	50.001	+0.321	16:57:27.73
3	51.607	+2.430	16:48:07.350	9	49.818	+0.388	16:53:12.802	15	49.781	+0.101	16:58:17.51
4	51.075	+1.898	16:48:58.425	10	49.773	+0.343	16:54:02.575	16	49.717	+0.037	16:59:07.23
5	50.968	+1.791	16:49:49.393	11	49.954	+0.524	16:54:52.529	17	49.680		16:59:56.91
6	50.651	+1.474	16:50:40.044	12	49.750	+0.320	16:55:42.279	18	49.887	+0.207	17:00:46.79
7	49.857	+0.680	16:51:29.901	13 14	49.636 49.634	+0.206 +0.204	16:56:31.915 16:57:21.549	(46) DIETD(	TODNEDI		
8	49.648	+0.471	16:52:19.549	15	49.565	+0.204	16:58:11.114	(16) PIETRO	48.908	-0.906	16:46:22.49
9 10	49.549	+0.372 +0.236	16:53:09.098 16:53:58.511	16	49.657	+0.227	16:59:00.771	2	54.018	+4.204	16:47:16.51
11	49.413 49.332	+0.236	16:54:47.843	17	49.533	+0.103	16:59:50.304	3	53.277	+3.463	16:48:09.79
12	49.529	+0.352	16:55:37.372	18	49.430		17:00:39.734	4	52.362	+2.548	16:49:02.15
13	49.391	+0.214	16:56:26.763					5	51.430	+1.616	16:49:53.58
14	49.384	+0.207	16:57:16.147	(118) NICOI	LAS LORETTI			6	51.290	+1.476	16:50:44.87
15	49.279	+0.102	16:58:05.426	1	47.152	-2.482	16:46:23.949	7	51.263	+1.449	16:51:36.13
16	49.177		16:58:54.603	2	52.847	+3.213	16:47:16.796	8	50.222	+0.408	16:52:26.35
17	49.785	+0.608	16:59:44.388	3	52.508	+2.874	16:48:09.304	9	50.255	+0.441	16:53:16.61
18	50.303	+1.126	17:00:34.691	4	52.776	+3.142	16:49:02.080	10	50.149	+0.335	16:54:06.76
				5	50.056	+0.422	16:49:52.136	11	50.590	+0.776	16:54:57.35
(15) LUCAS	MOURA			6	50.952	+1.318	16:50:43.088	12	50.109	+0.295	16:55:47.46
1	47.556	-1.860	16:46:23.196	7	50.326	+0.692	16:51:33.414	13	50.122	+0.308	16:56:37.58
2	53.452	+4.036	16:47:16.648	8	49.973	+0.339	16:52:23.387	14	50.464	+0.650	16:57:28.04
3	52.882	+3.466	16:48:09.530	9	50.295	+0.661	16:53:13.682	15	49.981	+0.167	16:58:18.02
4	51.880	+2.464	16:49:01.410	10	49.694	+0.060	16:54:03.376	16	49.814		16:59:07.84
5	50.495	+1.079	16:49:51.905	11	49.726	+0.092	16:54:53.102	17	49.887	+0.073	16:59:57.73
6	50.928	+1.512	16:50:42.833	12	49.687	+0.053	16:55:42.789	18	49.997	+0.183	17:00:47.72
7	50.072	+0.656	16:51:32.905	13	49.634	.0.450	16:56:32.423	(0=) \ (1=)			
8	50.259	+0.843	16:52:23.164	14	49.786	+0.152	16:57:22.209	(27) YURI M			10.10.00
9	49.904	+0.488	16:53:13.068	15 16	49.644 49.692	+0.010 +0.058	16:58:11.853 16:59:01.545	1	48.468	-1.252	16:46:22.23
10	49.601	+0.185	16:54:02.669	17	49.755	+0.121	16:59:51.300	2	53.898	+4.178	16:47:16.13
11	49.635	+0.219	16:54:52.304	18	49.658	+0.024	17:00:40.958	3 4	54.415 52.442	+4.695	16:48:10.55
12	49.490	+0.074	16:55:41.794	10	43.030	10.024	17.00.40.930	5	52.443 51.389	+2.723 +1.669	16:49:02.99 16:49:54.38
13	49.471	+0.055	16:56:31.265	(36) ENZO	PRANDO			6	51.369	+1.009	16:50:45.18
14 15	49.623	+0.207	16:57:20.888	1	48.138	-1.559	16:46:21.459	7	52.064	+2.344	16:51:37.24
15 16	49.597 49.525	+0.181 +0.109	16:58:10.485 16:59:00.010	2	53.552	+3.855	16:47:15.011	8	50.350	+0.630	16:52:27.59
17	49.416	10.109	16:59:49.426	3	53.178	+3.481	16:48:08.189	9	49.987	+0.267	16:53:17.58
18	49.438	+0.022	17:00:38.864	4	51.760	+2.063	16:48:59.949	10	50.146	+0.426	16:54:07.72
.0		0.022	11.00.00.001	5	51.065	+1.368	16:49:51.014	11	50.872	+1.152	16:54:58.60
(3) FIRAS F	AHS			6	51.028	+1.331	16:50:42.042	12	50.433	+0.713	16:55:49.03
1	47.710	-1.711	16:46:20.082	7	50.548	+0.851	16:51:32.590	13	49.952	+0.232	16:56:38.98
2	53.404	+3.983	16:47:13.486	8	50.506	+0.809	16:52:23.096	14	49.854	+0.134	16:57:28.83
3	52.552	+3.131	16:48:06.038	9	51.063	+1.366	16:53:14.159	15	49.786	+0.066	16:58:18.62
4	51.680	+2.259	16:48:57.718	10	50.119	+0.422	16:54:04.278	16	49.720		16:59:08.34
5	51.761	+2.340	16:49:49.479	11	50.019	+0.322	16:54:54.297	17	49.723	+0.003	16:59:58.06
6	51.121	+1.700	16:50:40.600	12	49.913	+0.216	16:55:44.210	18	49.747	+0.027	17:00:47.81
7	50.606	+1.185	16:51:31.206	13	49.862	+0.165	16:56:34.072				
8	50.236	+0.815	16:52:21.442	14	49.899	+0.202	16:57:23.971	(33) VICTO			
9	50.102	+0.681	16:53:11.544	15	49.781	+0.084	16:58:13.752	1	48.125	-1.513	16:46:22.86
10	49.940	+0.519	16:54:01.484	16	49.727	+0.030	16:59:03.479	2	54.902	+5.264	16:47:17.76
11	49.976	+0.555	16:54:51.460	17	49.697	.0.000	16:59:53.176	3	52.635	+2.997	16:48:10.39
12	49.772	+0.351	16:55:41.232	18	49.787	+0.090	17:00:42.963	4	51.787	+2.149	16:49:02.18
13	49.752	+0.331	16:56:30.984	(75) MADO	ELO TORTATO			5	50.731	+1.093	16:49:52.91
14	50.136	+0.715	16:57:21.120	1	48.636	-1.044	16:46:21.382	6	51.001	+1.363	16:50:43.91
15	49.725	+0.304	16:58:10.845	2	54.079	+4.399	16:47:15.461	7 8	50.381	+0.743	16:51:34.29 16:52:24.60
16	49.421	. 0 000	16:59:00.266	3	52.958	+3.278	16:48:08.419		50.305	+0.667	
17	49.443	+0.022	16:59:49.709	4	51.680	+2.000	16:49:00.099	9 10	50.062 49.867	+0.424 +0.229	16:53:14.66 16:54:04.53
18	49.479	+0.058	17:00:39.188	5	51.331	+1.651	16:49:51.430	11	49.867 50.009	+0.229	16:54:54.54
(00) DEDAIA	ADDO CENTU			6	53.380	+3.700	16:50:44.810	12	49.885	+0.371	16:55:44.42
(88) BERNA 1	ARDO GENTIL 49.129	-0.301	16:46:22.107	7	52.235	+2.555	16:51:37.045	13	49.804	+0.247	16:56:34.23
2	53.916	-0.301 +4.486	16:47:16.023	8	50.262	+0.582	16:52:27.307	14	49.960	+0.322	16:57:24.19
3	52.562	+3.132	16:47:16.023	9	49.969	+0.289	16:53:17.276	15	49.816	+0.178	16:58:14.00
4	52.324	+2.894	16:49:00.909	10	50.053	+0.373	16:54:07.329	16	49.638	50	16:59:03.64
4	02.024	· 2.03 <del>4</del>	10.70.00.303						10,000		

Cronometragem

**CRONOELO** 

Diretor de Prova

Comissários

Orbits









Diff

+0.007

+0.043

+0.953

-1.878

+5.651

+2.604

+1.286

+0.406

+1.694

+1.001

+1.006

+0.026

Time of D

16:53:15.87

16:54:06.60

16:54:58.24

16:55:48.93

16:46:22.77

16:47:19.13

16:48:12.45

16:49:04.44 16:49:55.56

16:50:46.27


16:51:38.67

16:52:30.38 16:53:22.10

16:54:12.84

## XVIII Copa São Paulo Light 2025 4a Etapa

**OKN** Kartodromo Ayrton Senna 1,200 km 2a PROVA - OKN



Lap Tm

50.695

50.731

51.641

48.832

56.361 53.314

51.996

51.116

50.710

52.404

51.711

51.716

50.736

50.688

Lap

9 10

11

12

3

10

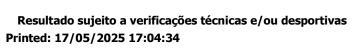
(43) DAVI NEVES

## Race (18 Laps) started at 16:45:32

Race	(10 Laps)	Starteu at	10.45.52	
Lan	Lan Tm	Diff	Time of Day	
Lap	Lap Tm		• 1	
17	49.845	+0.207	16:59:53.490	
18	49.713	+0.075	17:00:43.203	
(50) MATE	HEUS FORTUNAT	0		
1	46.950	-2.529	16:46:21.802	
2	54.115	+4.636	16:47:15.917	
3	53.079	+3.600	16:48:08.996	
4	55.964	+6.485	16:49:04.960	
5	52.895	+3.416	16:49:57.855	
6	50.834	+1.355	16:50:48.689	
7	50.319	+0.840	16:51:39.008	
8	51.064	+1.585	16:52:30.072	
9	49.925	+0.446	16:53:19.997	
10	49.642	+0.163	16:54:09.639	
11	49.664	+0.185	16:54:59.303	
12	51.438	+1.959	16:55:50.741	
13 14	49.794 49.901	+0.315 +0.422	16:56:40.535 16:57:30.436	
15	49.605	+0.126	16:58:20.041	
16	49.559	+0.080	16:59:09.600	
17	49.479		16:59:59.079	
18	49.602	+0.123	17:00:48.681	
(95) BEN	TO MEDINA			
1	49.724	-0.167	16:46:24.151	
2	54.454	+4.563	16:47:18.605	
3	52.018	+2.127	16:48:10.623	
4	52.623	+2.732	16:49:03.246	
5	51.039	+1.148	16:49:54.285	
6	50.682	+0.791	16:50:44.967	
7 8	51.735 50.261	+1.844 +0.370	16:51:36.702 16:52:26.963	
9	50.184	+0.293	16:53:17.147	
10	50.759	+0.868	16:54:07.906	
11	50.780	+0.889	16:54:58.686	
12	51.736	+1.845	16:55:50.422	
13	49.978	+0.087	16:56:40.400	
14	50.521	+0.630	16:57:30.921	
15	49.990	+0.099	16:58:20.911	
16	49.891		16:59:10.802	
17	49.932	+0.041	17:00:00.734	
18	49.982	+0.091	17:00:50.716	
(00) \ (1)				
(86) VINI 1		-0.968	16:46:21.181	
2	48.836 53.969	-0.966 +4.165	16:47:15.150	
3	53.969 53.347	+3.543	16:48:08.497	
4	56.590	+6.786	16:49:05.087	
5	52.287	+2.483	16:49:57.374	
6	50.945	+1.141	16:50:48.319	
7	50.555	+0.751	16:51:38.874	
8	51.591	+1.787	16:52:30.465	
9	50.327	+0.523	16:53:20.792	
10	50.042	+0.238	16:54:10.834	
11	49.991	+0.187	16:55:00.825	
12	50.548	+0.744	16:55:51.373	
13	50.205	+0.401	16:56:41.578	
14	50.244	+0.440	16:57:31.822	
15 16	50.130 49.804	+0.326	16:58:21.952 16:59:11.756	
16 17	50.124	+0.320	17:00:01.880	
18	51.374	+1.570	17:00:53.254	
10	01.074	. 1.010	11.00.00.204	
(38) MAN	UEL PAREDES			
1	49.674	-0.178	16:46:24.812	
2	54.544	+4.692	16:47:19.356	
			1	

Lap	Lap Tm	Diff	Time of Day
3	52.454	+2.602	16:48:11.810
4	52.480	+2.628	16:49:04.290
5	50.817	+0.965	16:49:55.107
6	50.473	+0.621	16:50:45.580
7	52.563	+2.711	16:51:38.143
8	50.412	+0.560	16:52:28.555
9 10	50.133 50.002	+0.281 +0.150	16:53:18.688 16:54:08.690
11	50.002	+0.130	16:54:58.839
12	52.299	+2.447	16:55:51.138
13	50.246	+0.394	16:56:41.384
14	50.757	+0.905	16:57:32.141
15	50.020	+0.168	16:58:22.161
16	49.852		16:59:12.013
17	50.032	+0.180	17:00:02.045
18	50.932	+1.080	17:00:52.977
(22) MAXIMO	TOVIGGINO		
1	46.042	-3.802	16:46:24.502
2	55.641	+5.797	16:47:20.143
3	52.958	+3.114	16:48:13.101
4	51.852	+2.008	16:49:04.953
5	51.449	+1.605	16:49:56.402
6	50.654	+0.810	16:50:47.056
7	51.748	+1.904	16:51:38.804
8 9	51.992 50.839	+2.148 +0.995	16:52:30.796 16:53:21.635
10	50.417	+0.573	16:54:12.052
11	50.053	+0.209	16:55:02.105
12	50.166	+0.322	16:55:52.271
13	50.533	+0.689	16:56:42.804
14	50.118	+0.274	16:57:32.922
15	50.496	+0.652	16:58:23.418
16	50.261	+0.417	16:59:13.679
17	50.038	+0.194	17:00:03.717
18	49.844		17:00:53.561
(543) PEDRO	LOZOV		
1	48.959	-1.056	16:46:24.235
2	55.439	+5.424	16:47:19.674
3 4	52.388	+2.373	16:48:12.062
5	51.977 50.789	+1.962 +0.774	16:49:04.039 16:49:54.828
6	50.769	+0.774	16:50:45.341
7	52.523	+2.508	16:51:37.864
8	50.443	+0.428	16:52:28.307
9	50.174	+0.159	16:53:18.481
10	50.015		16:54:08.496
11	50.217	+0.202	16:54:58.713
12	52.564	+2.549	16:55:51.277
13	52.010	+1.995	16:56:43.287
14	50.188	+0.173	16:57:33.475
15 16	50.160 50.158	+0.145 +0.143	16:58:23.635 16:59:13.793
17	50.158	+0.143	17:00:04.001
18	50.279	+0.264	17:00:54.280
		0.201	
(7) GABRIEL	KOENIGKAN 47.980	2 700	16:46:20.934
2	47.980 53.642	-2.708 +2.954	16:46:20.934
3	52.718	+2.934	16:48:07.294
4	52.171	+1.483	16:48:59.465
5	51.396	+0.708	16:49:50.861
6	51.898	+1.210	16:50:42.759
7	51.300	+0.612	16:51:34.059
8	51.122	+0.434	16:52:25.181

Cronometragem	Diretor de Prova	Comissários	Orbits



**CRONOELO** 

